

Research Article

Survey of medium- and large-sized mammals in Atlantic Forest remnants of Conceição dos Ouros, Minas Gerais, Brazil

Ademir Henrique Vilas Boas^{‡,§}, luri Veríssimo[‡], Roberto Leonan Morim Novaes[‡], Gabriel Cupolillo^l, Cecilia Siliansky de Andreazzi^{¶,#}, Sócrates Fraga Costa-Neto[‡], Ricardo Moratelli[‡]

- ‡ Fiocruz Mata Atlântica, Fundação Oswaldo Cruz, Rio de Janeiro, Brazil
- § Programa de Pós-graduação em Biodiversidade e saúde, Instituto Oswaldo Cruz, Fundação Oswaldo Cruz, Rio de Janeiro, Brazil
- | Programa de Pós-Graduação em Ecologia, Instituto de Biologia, Universidade Federal do Rio de Janeiro, Rio de Janeiro, Brazil
- ¶ Laboratório de Biologia e Parasitologia de Mamíferos Silvestres Reservatórios, Instituto Oswaldo Cruz, Fundação Oswaldo Cruz, Rio de Janeiro, Brazil
- # Centro de Ecología Funcional, Universidade de Coimbra, Coimbra, Portugal

Corresponding author: Ademir Henrique Vilas Boas (ademirvilasboas@hotmail.com),

Ricardo Moratelli (ricardo.moratelli@fiocruz.br)

Academic editor: Anne Ropiquet

Received: 11 Feb 2022 | Accepted: 23 Mar 2022 | Published: 11 Apr 2022

Citation: Vilas Boas AH, Veríssimo I, Novaes RLM, Cupolillo G, de Andreazzi CS, Costa-Neto SF, Moratelli R (2022) Survey of medium- and large-sized mammals in Atlantic Forest remnants of Conceição dos Ouros, Minas

Gerais, Brazil. Biodiversity Data Journal 10: e82139. https://doi.org/10.3897/BDJ.10.e82139

Abstract

Conceição dos Ouros is located in the Mantiqueira mountain range (elevation: 831–1443 m a.s.l.), State of Minas Gerais, southeast Brazil. The largest two Atlantic Forest remnants of the Municipality of Conceição dos Ouros total more than 2,000 ha and the main vegetation type is seasonal semi-deciduous forest, isolated by a matrix of agricultural fields and pasture. The Municipality does not have any protected areas and is located in a highly fragmented region, albeit considered of special importance for the conservation of terrestrial vertebrates in the State of Minas Gerais. Due to a cooperation with the Municipality of Conceição dos Ouros to carry out a survey of the local biodiversity, in this study we present the results of the survey of medium- and large-sized terrestrial mammals from the two forest remnants in the region. Sampling was performed from July 2019 to August 2021 and comprised a camera trap survey, active searching including direct (e.g.

[©] Vilas Boas A et al. This is an open access article distributed under the terms of the Creative Commons Attribution License (CC BY 4.0), which permits unrestricted use, distribution, and reproduction in any medium, provided the original author and source are credited.

carcass sightings) and indirect (e.g. footprints and faeces) evidence of species presence and interviews with residents. Twenty-nine native and two non-native species were documented. Ten species are in some category of threat of extinction at regional, national or global levels. This is the first survey of the terrestrial mammal fauna in the area of Conceição dos Ouros and results could be helpful in designing conservation strategies at the local scale.

Keywords

Camera traps, conservation, diversity, endangered species, Mammalia

Introduction

Brazil has one of the highest numbers of mammalian diversity in the world, with more than 760 species documented (Abreu et al. 2021). The Atlantic Forest, a biodiversity hotspot and global priority area for conservation, contains more than 320 species of mammals, 90 of which are endemic to the biome (Paglia et al. 2012, Graipel et al. 2017, Quintela et al. 2020). The State of Minas Gerais, southeast Brazil, has 243 species of mammals, of which 70% are found in the Atlantic Forest and one third are unique to the biome (Ministério do Meio Ambiente et al. 2010). At least 44 mammal species that occur in Minas Gerais are threatened with extinction (Bastos-Neto et al. 2009, Copam - Conselho Estadual de Política Ambiental 2010), chief amongst them being primates and carnivores (Drummond et al. 2005, Bastos-Neto et al. 2009, Copam - Conselho Estadual de Política Ambiental 2010).

Habitat loss and fragmentation are the leading threats to mammals (Marinho-Filho and Machado 2006, Metzger 2009) and together with hunting, they mainly affect medium- to large-sized species (Graipel et al. 2017). These species are particularly affected because of their low reproductive rates and need for large home ranges and high resource availability (Trolle et al. 2007, Bocchiglieri et al. 2010). Thus, studies investigating the species richness, diversity, activity patterns and habitat use of mid- to large-sized mammals are essential to provide information for conservation strategies (Trolle et al. 2007, Oliveira et al. 2009, Bocchiglieri et al. 2010).

Biodiversity conservation strategies at a local scale should be designed, based on an understanding of the occurrence and distribution of species (Tobler et al. 2008) and the impacts of human activities on vulnerable species (Tobler et al. 2008, Cheyne et al. 2016, Rosas-Ribeiro et al. 2017). Thus, in this study, we present the results of a survey of medium- and large-sized terrestrial mammals from two Atlantic Forest remnants of the Municipality of Conceição dos Ouros in the State of Minas Gerais, southeast Brazil. The Conceição dos Ouros Municipality does not have any protected areas and is located in a highly fragmented region, albeit considered of special importance for the conservation of terrestrial vertebrates in the State of Minas Gerais (Drummond et al. 2005).

Data resources

Individualised records of medium- and large-sized mammals from Conceição dos Ouros, MG, registered by camera trap, is available in Suppl. material 1.

Material and Methods

Study area

The study was conducted in the Municipality of Conceição dos Ouros, embedded in the Mantiqueira mountain range, southern Minas Gerais, at an elevation of 831–1443 m a.s.l. Conceição dos Ouros has 2,062 ha of Atlantic Forest remnants, which comprise 11% of the municipality's area (Fig. 1; Fundação SOS Mata Atlântica and Instituto Nacional de Pesquisas Espaciais 2014). The two fragments in the municipality > 500 ha were selected for the survey. These fragments were identified via satellite imagery and ground-truthing and are located on the Monte Alegre Farming Inc. farm, which contains most forest remnants of the Municipality.



Forest remnants in the Municipality of Conceição dos Ouros, MG, with the characterisation of land use.

The Serra do Sertãozinho (22°28'4.68"S, 45°44'7.79"W; ca. 1,520 ha) and Mata da Bexiga (22°24'28.65"S, 45°45'27.51"W; ca. 576 ha) fragments were selected for mammal

sampling (Fig. 2). Their predominant vegetation is seasonal semi-deciduous forest and there are several bodies of water in their interior emptying into the Sapucaí-Mirim River, which crosses the farm. In addition, the farm has a permanent preservation area (APP) under regeneration that potentially functions as a natural corridor between fragments. The fragments are surrounded by a matrix of modified habitat consisting of cassava (589 ha), corn (485 ha), coffee (398 ha) and sugar cane (10 ha) fields, pastures for livestock with a herd of ca. 11,490 head of cattle and a few areas at an early stage of natural regeneration (Faria 2017; Fig. 2).

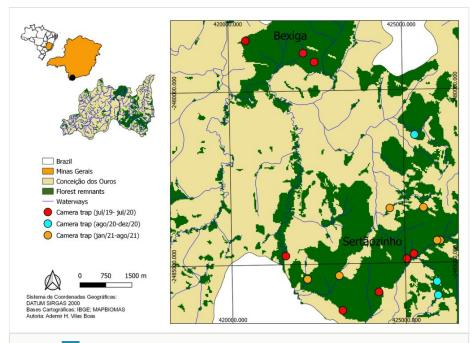


Figure 2. doi

Distribution of camera traps for surveying mid- and large-sized mammals, by period (see caption), in the largest remnants of vegetation in the Municipality of Conceição dos Ouros, MG.

The region's climate is subtropical highland (Cwb; Köppen 1948) featuring well-defined rainy (October to March) and dry (April to September) seasons. The average annual precipitation is 1,500 mm and the average annual temperature is 18° C with temperature extremes nearing 0° C in winter and $\sim 32^{\circ}$ C in summer.

Sampling

The study was conducted from July 2019 to August 2021 and comprised a camera trap survey, interviews with farm workers and residents of the fragments' surroundings (Voss and Emmons 1996) and active searching including direct (e.g. visual and vocalisation records) and secondary (e.g. footprints and faeces) evidence of species presence

(Carvalho Jr and Luz 2008, Becker and Dalponte 2013), in addition to occasional records, such as carcass sightings.

For the camera trap survey, eight Trophy Cam trail cameras (Bushnell, Overland Parks, KS, USA) were placed at ca. 40 cm above the ground. Cameras were installed randomly in spots where animals are expected to pass, such as trails, forest clearings and near small water bodies (Fig. 2), always baited with banana paste, oats, peanut butter and bacon. Camera traps remained operational throughout the study period and were repositioned every 90 days, totalling 765 sampling days for a sampling effort of 6,120 camera-days (Fig. 2). The images of all individuals of the same species detected by the same camera trap within a 1-h interval were treated as a single record. Active searches were conducted along trails in the interior of the fragments, totalling 263.33 km of trails covered over 90 sampling days randomly distributed within the study period. These suveys were conducted in the early morning (06:00-12:00 h) and late afternoon/early evening (16:00-00:00 h). Twenty-four interviews were conducted with farm workers and residents living near the fragments. These interviews aimed to survey the species that occur in the region and the human-animal interfaces (Suppl. materials 2, 3).

Data analysis

All mid- to large-sized mammals with body weight > 1.0 kg were included (Chiarello 2000). We also included records of smaller animals in the region like Didelphis albiventris Lund, 1840, Didelphis aurita (Wied-Neuwied, 1826), Sylvilagus sp. and Coendou spinosus (Cuvier, 1823) that could be reliably identified in the sampled area. Although it was not possible to distinguish D. albiventris and D. aurita based on camera trap records, the occurrence of these two species were confirmed by trap captures during the small mammal survey. Footprints were identified from Becker and Dalponte (2013) and Carvalho Jr and Luz (2008). When species detected by camera traps could not be reliably identified, images were submitted to experts in each taxonomic group for identification (see Acknowledgements). The nomenclature used for xenarthrans and marsupials followed different authors in Gardner (2008). For the others, the nomenclature follows Wilson and Reeder (2005). The classification into feeding habits was based on Paglia et al. (2012) and Magioli (2016). The conservation status of each species on a global, national and regional level was derived respectively from the IUCN (2021), the Red Book of Threatened Brazilian Fauna (Instituto Chico Mendes de Conservação da Biodiversidade 2018) and the Minas Gerais Red List (Copam - Conselho Estadual de Política Ambiental 2010).

The sampling effort was calculated by multiplying the number of camera traps by the number of active sampling days (unit: camera-days; Srbek-Araujo and Chiarello 2007). The species accumulation curve for mammal species of the two forest fragments combined in Conceição dos Ouros was constructed using EstimateS v. 9.1 (Colwell 2011). In addition, the capture success and photographic rate were also computed for each species. The estimated mammal species richness for Conceição dos Ouros was calculated using the Jackknife1 non-parametric richness estimator (Zahl 1977). Species diversity was

calculated using the Shannon–Wiener (H') Diversity Index and Simpson's Heterogeneity Index. These analyses were all performed using PAST 3.0 software (Hammer et al. 2001).

Results

The camera trap survey, interviews and other direct and secondary evidence revealed the occurrence of 31 species of wild terrestrial mammals, including 29 native and two non-native species distributed in six orders, 16 families and 26 genera (Table 1). The orders with the highest species richness were Carnivora (11 spp.) and Rodentia (6 spp.). The non-native species Lepus europaeus (European hare) and Sus scrofa (wild boar) were included on the species list because they form populations living wild in the area. In addition, domestic dogs (Canis lupus familiaris) and cattle (Bos taurus) were also recorded, but were not included on the species list because they are not wild animals. The species Speothos venaticus (bush dog) and Tamandua tetradactyla (southern tamandua) were mentioned once each by residents during interviews, but due to a lack of additional evidence of their occurrence in the forest remnants of Conceição dos Ouros, we decided not to include them in the final species list. Four feeding habitats were identified (Table 1) and most species were omnivores (13 spp.), followed by herbivores (7 spp.), carnivores (6 spp.) and frugivores (5 spp.).

Table 1.

Species of medium and large mammals recorded by camera traps (ct), capture (cp), carcass (ca), faeces (fe), footprints (fp), interviews (i) and visualisation (v) in the Atlantic Forest remnants of Conceição dos Ouros, MG, including their classification into feeding habits and conservation status at regional (Copam - Conselho Estadual de Política Ambiental 2010), national (Instituto Chico Mendes de Conservação da Biodiversidade 2018) and global (IUCN 2021) scales (LC = Least Concern; NT = Near Threatened; VU = Vulnerable; EN = Endangered, CR = Critically Endangered). Species classified as "Vulnerable" or "Endangered" on regional, national or global scales are marked with an asterisk (*). Introduced exotic species are marked with two asterisks (**).

Таха	Common name	Feeding habit	Record type	Conservation Status		
				MG	Brazil	Global
Artiodactyla						
Cervidae						
Mazama gouazoubira	Grey brocket	Herbivore/ Frugivore	ct, fp; i	-	LC	LC
Tayassuidae						
Dicotyles tajacu*	Collared peccary	Omnivore	ct; fp; i	VU	LC	LC
Suidae						
Sus scrofa**	Wild boar	Frugivore/ Herbivore	ct; fp; i	Invasive	Invasive	LC
Cingulata						
Dasypodidae						

Taxa	Common name	Feeding habit	Record type	Conserv	ation Sta	tus
				MG	Brazil	Global
Dasypus novemcinctus	Nine-banded armadillo	Omnivore/ Insectivore	ct; i	-	LC	LC
Euphractus sexcinctus	Six-banded armadillo	Omnivore	ct; i	-	LC	LC
Carnivora						
Canidae						
Cerdocyon thous	Crab-eating fox	Omnivore	ct	-	LC	LC
Chrysocyon brachyurus *	Maned wolf	Omnivore	ct; i; fe	VU	VU	NT
Felidae						
Leopardus guttulus*	Southern tigrina	Carnivore	ct, i	VU	VU	VU
Leopardus pardalis*	Ocelot	Carnivore	ct; i; ca	VU	LC	LC
Puma concolor*	Puma	Carnivore	ct; fp; i	VU	VU	LC
Puma yagouaroundi*	Jaguarundi	Carnivore	ct; i		VU	LC
Mustelidae						
Eira barbara	Tayra	Omnivore	ct; i	-	LC	LC
Galictis vittata	Greater grison	Carnivore	i	-	LC	LC
Lontra longicaudis*	Neotropical otter	Carnivore	i	VU	LC	NT
Procyonidae						
Nasua nasua	Coati	Omnivore	ct; i	-	LC	LC
Procyon cancrivorus	Crab-eating raccoon	Frugivore/ Omnivore	ct; i	-	LC	LC
Didelphimorphia						
Didelphidae						
Didelphis albiventris	White-eared opossum	Omnivore	cp; i	-	LC	LC
Didelphis aurita	Black-eared opossum	Omnivore	cp; i	-	LC	LC
Lagomorpha						
Leporidae						
Lepus europaeus**	European hare	Herbivore	i	Invasive	Invasive	LC
Sylvilagus sp.	Tapeti	Herbivore	i	-	-	LC
Pilosa						
Bradypodidae						
Bradypus variegatus	Brown-throated sloth	Herbivore	i	-	LC	LC
Primates						
Atelidae						
Alouatta guariba clamitans*	Southern brown howler	Herbivore	i; v	VU	VU	LC
Callitrichidae						

Taxa	Common name	Feeding habit	Record type	Conservation Status		
				MG	Brazil	Global
Callithrix aurita*	Buffy-tufted marmoset	Omnivore	i	EN	EN	VU
Callithrix penicillata	Black-tufted marmoset	Omnivore	e; v	-	LC	LC
Cebidae						
Sapajus nigritus	Black capuchin	Omnivore	ct; i; v	-	LC	NT
Pitheciidae						
Callicebus nigrifrons*	Black-fronted titi	Omnivore	i	EN	VU	VU
Rodentia						
Caviidae						
Cavia aperea	Brazilian guinea pig	Herbivore	i	-	LC	LC
Hydrochoerus hydrochaeris	Capybara	Herbivore	ct; fp; i; fe;	-	LC	LC
Cuniculidae						
Cuniculus paca	Lowland paca	Frugivore/ Herbivore	ct; i	-	LC	LC
Dasyproctidae						
Dasyprocta leporina Red-rumped agouti		Frugivore/ Herbivore	i	-	LC	LC
Erethizontidae						
Coendou spinosus	Paraguayan hairy dwarf porcupine	Frugivore	i	-	LC	LC

Twenty species were detected by camera traps, five by active searching and eight species were identified from interviews. Of the 20 species detected by the camera traps, *Didelphis* spp., *Dicotyles tajacu* (collared peccary) and *Eira barbara* (tayra) were the most frequent, accounting for 13.9%, 7.1% and 5.2% of all detections, respectively.

The Shannon-Wiener Diversity Index (H') was 2.27 and 2.41 for the Mata da Bexiga and Serra do Sertãozinho fragments, respectively. The Simpson Index was 0.82 and 0.86 for Mata da Bexiga and Serra do Sertãozinho, respectively (Table 2). These results indicate that there are no differences in the structure of the mammal community between the two fragments and that the mammal fauna is diverse with no dominant species.

Total estimated species number of mid- and large-sized mammals was 22 with the Jackknife1 estimator using camera trap data only (Fig. 3). The species accumulation curve nearly reached saturation. In addition, when data were pooled from all sampling techniques (i.e. camera trapping, active searching and interviews), the estimated species richness for the Mata da Bexiga and Serra do Sertãozinho fragments was 40 with the Jackknife1 estimator (Fig. 4).

Of the 31 mammal species recorded, seven are coded as Vulnerable (Alouatta guariba, Chrysocyon brachyurus, Leopardus guttulus, Leopardus pardalis, Lontra longicaudis,

Dicotyles tajacu and Puma concolor) and two as Endangered (Callicebus nigrifrons and Callithrix aurita) in the Minas Gerais Red List (Copam - Conselho Estadual de Política Ambiental 2010). In addition, six species are coded as Vulnerable (Alouatta guariba, Callicebus nigrifrons, Chrysocyon brachyurus, Leopardus guttulus, Puma concolor and Puma yagouaroundi) and one species is listed as Endangered (Callithrix aurita) in the Red Book of Threatened Brazilian Fauna (Instituto Chico Mendes de Conservação da Biodiversidade 2018). At the global level, four species are currently listed as Vulnerable (Alouatta guariba, Callicebus nigrifrons, Callithrix aurita and Leopardus guttulus) and three as Near Threatened (Chrysocyon brachyurus, Lontra longicaudis and Sapajus nigritus) in the IUCN (2021).

Table 2. Shannon-Wiener Diversity Index (H') and Simpson Index for the Mata da Bexiga and Serra do Sertãozinho fragments.

	estimator	observed	estimated	standard error	CI (95% lower)	CI (95% upper)
Bexiga						
	Shannon	2.272	2.363	0.108	2.272	2.576
	Simpson	0.822	0.826	0.018	0.822	0.861
Sertãozinho						
	Shannon	2.41	2.482	0.088	2.41	2.654
	Simpson	0.861	0.864	0.011	0.861	0.885

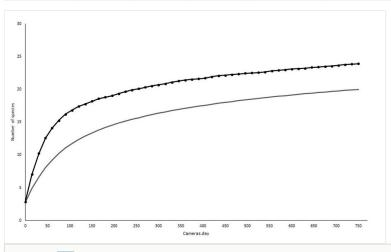


Figure 3. doi

Accumulation curve of mid- and large-sized mammals recorded by camera traps in the remnants of vegetation in the Municipality Conceição dos Ouros, MG. The lower curve indicates the accumulation of observed species. The upper curve indicates the number of species estimated for the study area.

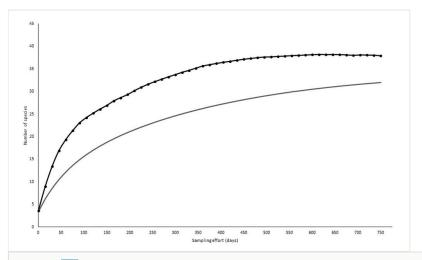


Figure 4. doi

Accumulation curve of mid- and large-sized mammals recorded by camera traps, interviews and active searches in the remnants of vegetation in the Municipality Conceição dos Ouros, MG. The lower curve indicates the accumulation of observed species. The upper curve indicates the number of species estimated for the study area.

Discussion

The richness of native mammals reported for Conceição dos Ouros comprises 3.8% of all mammal species recorded from Brazil, 11.9% of mammals documented for Minas Gerais and 11.1% of terrestrial mammals that occur in the Atlantic Forest (Paglia et al. 2012, Quintela et al. 2020). The observed species richness levels for Conceição dos Ouros (29 spp.) are similar to or higher than those reported in other surveys of small Atlantic Forest remnants of Minas Gerais— for example, Monte Belo (28 spp., Laurindo 2017), Pouso Alegre (22 spp., Costa et al. 2010), Viçosa (23 spp., Prado et al. 2008), Santa Rita do Sapucaí (15 spp., Eduardo and Passamani 2009) and Lavras (18 spp., Silva and Passamani 2009).

As observed by Ahumada et al. (2011), most of the recorded species are omnivores and herbivores. Most larger mammals tend to consume a greater variety of foods, combining high and low calorie foods (Cáceres et al. 2007). The presence of herbivores may reflect the availability of primary food resources in the studied areas, which support species with more specialist habits (Pinotti et al. 2015). The presence of carnivores, such as *P. concolor*, indicates a species-rich community. The record of several species of carnivorous, omnivorous and herbivorous mammals can be explained by the variety of landscapes and environments presented in the study area (Quadros and Cáceres 2001).

The Shannon-Wienner Diversity (H') and Simpson's Heterogeneity (1/D) Indices did not present significant differences, although the Simpson Index presents a significant value, demonstrating that there are no tendencies towards dominance of some species. The lower

the anthropogenic interference, the higher the H', that is, the index of Diversity is related to the degree of disturbance to the environment. A study in small forest remnants, with areas ranging from 5.4 ha to 15 ha, carried out in the Atlantic Forest, in northern Paraná, recorded diversity indices ranging from 1.97 to 2.02, respectively. From these comparisons, it is observed that, in Atlantic Forest areas, values of the Shannon-Wienner Index greater than 2.0 are recorded only in heterogeneous habitats in a good state of conservation (Pires and Fabián 2013, Rossaneis 2014).

We highlight the occurrence of game species, such as the collared peccary (*Dicotyles tajacu*), agouti (*Dasyprocta leporina*), lowland *paca* (*Cuniculus paca*) and Brazilian guinea pig (*Cavia aperea*) that are extensively hunted in other localities. Hunting, even on a small scale, together with habitat fragmentation and the introduction of non-native species, is one of the major threats to mammal conservation (Primack and Rodrigues 2001, Costa et al. 2005). However, the high frequency of occurrence of these species indicates that illegal hunting activity in the region may be negligible. Moreover, it should be noted that our research team found no evidence of illegal hunting in the surveyed fragments during fieldwork and interviews. The location of the largest two vegetation fragments, within a private property, may be partly responsible for this scenario.

The presence of an area that serves as an natural corridor, structurally connecting the two fragments, probably contributes to the occurrence of mammal species that require large home ranges, such as the maned wolf and the puma (Costa et al. 2010). Even though the study area has a rich mammal fauna, species with greater requirements for habitat availability and quality like the South American tapir (Tapirus terrestris), the white-lipped peccary (Tayassu pecari) and the northern muriqui (Brachyteles hypoxanthus) were not documented (Costa et al. 2010). In addition to hunting, the presence of non-native (Lepus europaeus and Sus scrofa) and domestic (Canis lupus familiaris) species in the forest remnants can have a major impact on wildlife fauna (Cuarón 2000, Campos et al. 2007). Besides competing for resources with the native forest rabbit (Silvilagus brasiliensis), the European hare can also affect predation rates of native species (Buenavista and Palomares 2017). The occurrence of Lepus europaeus in southern Minas Gerais is apparently recent with the first documented record from 2008 in the Municipality of Pouso Alegre (Costa and Fernandes 2010). The presence of Sus scrofa in the study area has been widely documented, indicating that the species has become established in the region of Conceição dos Ouros. Wild boars are amongst the world's top 100 worst invasive species and one of the most widely distributed mammal species globally (Lowe et al. 2000). Their habit of wallowing and bathing daily in small water bodies causes damage to agriculture and the environment (Hegel and Marini 2013, Rosa et al. 2018). According to Rosa et al. (2018), eradication of wild boar in the Mantiqueira Range region is now economically impractical. Thus, continued control of the species is critical for the maintenance of habitats and conservation of the local mammal fauna. Moreover, nonnative species, such as Sus scrofa, act as reservoirs of infectious agents with zoonotic potential (Hayashi and Sanctis 2010) and can pose a risk to both human and environmental health. This threat can also originate from the presence of domestic dogs in fragments. Lessa et al. (2016) discussed the impact of domestic dogs on wildlife fauna resulting from transmission of disease to five species recorded in this study: *Chrysocyon brachyurus*, *Cerdocyon thous*, *Leopardus pardalis*, *Puma concolor* and *Nasua nasua*. Finally, predation and competition pressure from domestic dogs on native fauna is another serious ecological consequence of their presence in natural habitats (Rangel and Neiva 2013, Doherty et al. 2017).

The occurrence of endangered species of large carnivores and primates in the study area highlights the need for developing conservation programmes for these species (Machado et al. 2008, Mendes et al. 2015). Moreover, several of the documented species are in some category of threat of extinction, further stressing the importance of the Atlantic Forest remnants of Conceição dos Ouros for the conservation of the regional mammal fauna (Konecny 1989, Yanosky and Mercolli 1989). It is also worth mentioning the large size of the largest two fragments, which together total more than 2,000 ha as opposed to over 83% of Atlantic Forest fragments which are < 50 ha (Ribeiro et al. 2009). Nevertheless, if the documented species are to maintain viable populations and play their roles in the ecosystem, it is crucial to increase wildlife surveillance and protection efforts and develop conservation and environmental education programmes locally. The results of this study can serve as the basis for designing conservation strategies for the local mammal fauna.

Acknowledgements

Dr. Liliani Marilia Tiepolo (Universidade Federal do Paraná, Campus Litoral-UFPR) assisted in the identification of cervids. A previous version of this manuscript was edited and revised by Publicase Comunicação Científica. RM has received support from CNPq (313963/2018-5) and FAPERJ (E-26/203.274/2017, E-26/210.254/2018, E-26/200. 967/2021). This study was supported in part by Prefeitura Municipal de Conceição dos Ouros, MG; and Programa de Pós-graduação em Biodiversidade e Saúde, Instituto Oswaldo Cruz, Fundação Oswaldo Cruz.

Hosting institution

Fundação Oswaldo Cruz - Fiocruz

Author contributions

AHVB, RM, SFCN, IV and CSA designed the project; AHVB, SFCN, IV and GC performed fieldwork; AHVB, IV and RM identified specimens; AHVB, IV, CSA and RM contributed in data analyses; all authors wrote the first draft, read and approved the final version.

Conflicts of interest

The authors declare that there is no conflict of interests.

References

- Abreu EF, Casali D, Costa-Araújo R, Garbino GS, Libardi G, Loretto D, Loss A, Marmontel M, Moras L, Nascimento M, Oliveira M, Pavan S, Tirelli F (2021) Lista de mamíferos do Brasil (2021-2). https://sbmz.org/mamiferos-do-brasil/.
 Accessed on: 2022-2-10.
- Ahumada JA, Silva CE, Gajapersad K, Hallam CD (2011) Community structure and diversity of tropical forest mammals: data from a global camera trap network.
 Philosophical Transactions of the Royal Society of London B: Biological Sciences 366: 2703-2711. https://doi.org/10.1098/rstb.2011.0115
- Bastos-Neto OJ, Oliveira EG, Souza DP, Mello BF, Amorim TO, Gomes KC, Andriolo A
 (2009) Mamíferos de um fragmento florestal particular periurbano de Juiz de Fora.

 Minas Gerais, Brasil, Revista Brasileira de Zoociências 11 (3): 269-276.
- Becker M, Dalponte JC (2013) Rastros de mamíferos silvestres brasileiros: um guia de campo. Technical Books 3: 181.
- Bocchiglieri A, Mendonça AF, Henriques RP (2010) Composição e diversidade de mamíferos de médio e grande porte no Cerrado do Brasil central. Biota Neotropica 10 (3): 169-176. https://doi.org/10.1590/S1676-06032010000300019
- Buenavista S, Palomares F (2017) The role of exotic mammals in the diet of native carnivores from South America. Mammal Review 48 (1): 37-47. https://doi.org/10.1111/mam.12111
- Cáceres NC, Bornschein MR, Lopes WH, Percequillo AR (2007) Mammals of the Bodoquena Mountains, southwestern Brazil: an ecological and conservation analysis. Revista Brasileira de Zoologia 24 (2): 426-435. https://doi.org/10.1590/so101-81752007000200021
- Campos CB, Esteves CF, KMPMB F, Crawshaw PG, Verdade LM (2007) Diet of freeranging cats and dogs in a suburban and rural environment, south-eastern Brazil.
 Journal of Zoology 273 (1): 14-20. https://doi.org/10.1111/j.1469-7998.2007.00291.x
- Carvalho Jr O, Luz NC (2008) Pegadas. Editora da Universidade Federal do Pará, Belém, 64 pp.
- Cheyne SM, Sastramidjaja WJ, Rayadin Y, Macdonald DW (2016) Mammalian communities as indicators of disturbance across Indonesian Borneo. Global Ecology and Conservation 7: 157-173. https://doi.org/10.1016/j.gecco.2016.06.002
- Chiarello AG (2000) Density and population size of mammals in remnants of Brazilian Atlantic Forest. Conservation Biology 14 (6): 1649-1657. https://doi.org/10.1111/j.1523-1739.2000.99071.x
- Colwell RK (2011) Estimativas: estimativa estatística da riqueza de espécies e espécies compartilhadas a partir de amostras. URL: http://purl.oclc.org/estimates
- Copam Conselho Estadual de Política Ambiental (2010) Lista das Espécies da Fauna Ameaçadas de Extinção no Estado de Minas Gerais. Deliberação Normativa Copam nº 147 de 30 de abril de 2010. Diário do Executivo - Minas Gerais de maio de 2010.
- Costa LP, Leite YL, Mendes SL, Albert DD (2005) Conservação de mamíferos no Brasil.
 Megadiversidade 1 (1): 103-112.
- Costa MD, Fernandes FA (2010) Primeiro registro de Lepus europaeus Pallas, 1778
 (Mammalia, Lagomorpha, Leporidae) no sul do Estado de Minas Gerais e uma síntese

- dos registros conhecidos para o sudeste do Brasil. Revista Brasileira de Zoociências 12 (3): 311-314.
- Costa MD, Fernandes FA, Viana DH (2010) Mamíferos não-voadores no Parque Municipal de Pouso Alegre, MG. Revista Brasileira de Zoociências 12 (3): 281-290.
- Cuarón AD (2000) A global perspective on habitat disturbance and tropical rainforest mammals. Conservation Biology 14 (6): 1574-1579. https://doi.org/10.1111/j.
 1523-1739.2000.01464.x
- Doherty TS, Dickman CR, Glen AS, Newsome TM, Nimmo DG, Ritchie EG, Vanak AT, Wirsing AJ (2017) The global impacts of domestic dogs on threatened vertebrates.
 Biological Conservation 210: 56-59. https://doi.org/10.1016/j.biocon.2017.04.007
- Drummond GM, Martins CS, Machado ABM, Sebaio FA, Antonini Y (2005)
 Biodiversidade em Minas Gerais: Um Atlas para sua Conservação. 2nd Edition.
 Fundação Biodiversitas
- Eduardo AA, Passamani M (2009) Mammals of medium and large in Santa Rita do Sapucaí, Minas Gerais, southeastern Brazil. Check List 5 (3): 399-404. https://doi.org/10.15560/5.3.399
- Faria LFd (2017) A Síndrome das florestas vazias e a importância dos pequenos fragmentos para a conservação dos anfíbios. INPA, Manaus, 42 pp.
- Fundação SOS Mata Atlântica, Instituto Nacional de Pesquisas Espaciais (2014) Atlas
 dos municípios da Mata Atlântica. Atlas dos municípios da Mata Atlântica URL: http://mapas.sosma.org.br/site_media/download/estatisticas/
 Atlas municipios2014 anobase2013.pdf
- Gardner AL (2008) Mammals of South America, Volume 1. University of Chicago Press https://doi.org/10.7208/chicago/9780226282428.001.0001
- Graipel ME, Cherem JJ, Monteiro-Filho ELA, Carmignotto AP (2017) Mamíferos da Mata Atlântica In: Revisões em zoologia: Mata Atlântica. Ed. UFPR
- Hammer Ø, Harper DA, Ryan PD (2001) PAST: Pacote de Software de Estatística Paleontológica para Educação e Análise de Dados. Paleontologia Eletrônica 4: 9.
- Hayashi P, Sanctis JL (2010) Espécies invasoras-meio ambiente. Revista Batata Show 28: 53-55.
- Hegel CG, Marini MA (2013) Impact of the wild boar, Sus scrofa on a fragment of Brazilian Atlantic Forest. Neotropical Biology and Conservation 8 (1): 17-24. https://doi.org/10.4013/nbc.
- Instituto Chico Mendes de Conservação da Biodiversidade (2018) Mamíferos. In: Biodiversidade ICMdCd (Ed.) Livro Vermelho da Fauna Brasileira Ameaçada de Extinção. II. ICMBio, 622 pp.
- IUCN (2021) A Lista Vermelha da IUCN de Espécies Ameaçadas. http://www.iucn.redlist.org. Accessed on: 2021-10-18.
- Konecny MJ (1989) Padrões de movimento e habitats alimentares de quatro espécies carnívoras sympatricas em Belize, América Central. In: Redford KH, Eisenberg JF (Eds) Avanços na mamologia neotropical. Sadhill Crane Press
- Köppen W (1948) Climatologia: conunestudio de los climas de latierra. Fondo de Cultura Econômica.
- Laurindo RD, et al. (2017) Mammals in forest remnants of an ecotonal Atlantic Forest-Cerrado area from southeastern Brazil. Neotropical Biology and Conservation 12 (1): 19-29. https://doi.org/10.4013/nbc.2017.121.03

- Lessa I, Corrêa Seabra Guimarães T, de Godoy Bergallo H, Cunha A, M. Vieira E
 (2016) Domestic dogs in protected areas: a threat to Brazilian mammals? Natureza &
 Conservação 14 (2): 46-56. https://doi.org/10.1016/j.ncon.2016.05.001
- Lowe S, Browne M, Boudjelas S, De Poorter M (2000) 100 of the world's worst invasive alien species: a selection from the global invasive species database. IUCN Species Survival Commission.
- Machado ABM, Drummond GM, Paglia AP (2008) Livro vermelho da fauna brasileira ameaçada de extinção. Vol. 2. Fundação Biodiversitas
- Magioli, et al. (2016) Connectivity maintain mammal assemblages functional diversity within agricultural and fragmented landscapes. European Journal of Wildlife Research 62: 431-446. https://doi.org/10.1007/s10344-016-1017-x
- Marinho-Filho J, Machado RB (2006) Metapopulação, ecologia de paisagens e a conservação de carnívoros brasileiros. In: Morato RG, Rodrigues FHG, Eizirik E, Mangini PR, Azevedo FCCd, Marinho-Filho J (Eds) Manejo e conservação de carnívoros neotropicais. Instituto Brasileiro do Meio Ambiente e Recursos Naturais Renováveis (Ed.)
- Mendes CL, Santos BO, Laia WP, Souza LA (2015) Diversidade de mamíferos de médio e grande porte da reserva particular do patrimônio natural da Mata do Sossego e seu entorno. Minas Gerais. Revista Brasileira de Zoociências 16: 27-41.
- Metzger JP (2009) Conservation issues in the Brazilian Atlantic forest. Biological Conservation 142: 1138-1140. https://doi.org/10.1016/j.biocon.2008.10.012
- Ministério do Meio Ambiente, Secretaria de Biodiversidade e Florestas, Núcleo Mata Atlântica e Pampa (2010) Mata Atlântica: patrimônio nacional dos brasileiros. 2º e. Ministério do Meio Ambiente, 408 pp. [ISBN 978-85-7738-133-3]
- Oliveira VB, Câmara EM, Oliveira LC (2009) Composição e caracterização da mastofauna de médio e grande porte do Parque Nacional da Serra do Cipó. Minas Gerais, Brasil. Mastozoologia Neotropical 16 (2): 355-364.
- Paglia AP, Fonseca GA, Rylands AB, Herrmann G, IMS A, Chiarello AG, Leite YL, IP C, Siciliano S, Kierulff MC, Mendes SL, Tavares VC, Mittermeier RA, Patton JL (2012)
 Lista Anotada dos Mamíferos do Brasil / Annotated Checklist of Brazilian Mammals. 2^a
 Edição / 2nd, 6. Occasional Papers in Conservation Biology
- Pinotti BT, Pagotto CP, Pardini R (2015) Wildlife Recovery During Tropical Forest Succession: Assessing Ecological Drivers of Community Change. Biotrópica 47 (6): 765-774. https://doi.org/10.1111/btp.12255
- Pires D, Fabián M (2013) Diversidade, riqueza e estratificação vertical de espécies de morcegos em um remanescente de Mata Atlântica no Sul do Brasil. Biotemas 26 (4). https://doi.org/10.5007/2175-7925.2013v26n4p121
- Prado MR, Rocha EC, Giudice GM (2008) Mamíferos de médio e grande porte em um fragmento de mata atlântica, Minas Gerais, Brasil. Revista Árvore 32 (4).
- Primack RB, Rodrigues E (2001) Biologia da conservação. Editora Planta, Londrina.
- Quadros J, Cáceres NC (2001) Ecologia e conservação de mamíferos na Reserva Volta Velha, SC, Brasil. Acta Biologica Leopoldensia 23: 213-224.
- Quintela FM, Da Rosa CA, Feijó A (2020) Updated and annotated checklist of recent mammals from Brazil. Anais da Academia Brasileira de Ciências 92 https://doi.org/10.1590/0001-3765202020191004

- Rangel CH, Neiva CH (2013) Predação de vertebrados por cães Canis lupus familiaris (Mammalia: Carnivora) no Jardim Botânico do Rio de Janeiro. Revista Biodiversidade Brasileira 3 (2): 261-269.
- Ribeiro MC, Metzger JP, Martensen AC, Ponzoni FJ, Hirota MM (2009) The Brazilian Atlantic Forest: how much is left, and how is the remaining forest distributed?
 Implications for conservation. Biological Conservation 142 (6): 1141-1153. https://doi.org/10.1016/j.biocon.2009.02.021
- Rosa CA, Fernandes-Ferreira H, Alves RR (2018) O Manejo do Javali (Sus Scrofa Linnaeus, 1758) no Brasil: Implicações Científicas, Legais e Éticas das Técnicas de Controle de uma Espécie Exótica Invasora. Biodiversidade Brasileira 8 (2): 267-284.
- Rosas-Ribeiro PF, Ranulpho R, Venticinque EM (2017) New records and update on the geographic distribution of *Lontra longicaudis* (Olfers, 1818) (Carnivora: Mustelidae) in seasonally dry tropical forests of northeastern Brazil. Check List 13 (2108).
- Rossaneis BK (2014) Mamíferos de médio e grande porte em pequenos remanecentes florestais da mata atlântica com influências antropogênicas no norte do Paraná.
 Semina: Ciências Biológicas e da Saúde 35 (1). https://doi.org/ 10.5433/1679-0367.2014v35n1p15
- Silva LD, Passamani M (2009) Mamíferos de médio e grande porte em fragmentos florestais no município de Lavras, MG. Zoociências 11 (2): 137-144.
- Srbek-Araujo AC, Chiarello AG (2007) Armadilhas fotográficas na amostragem de mamíferos: considerações metodológias e comparação de equipamentos. Revista Brasileira de Zoologia 24 (3): 647-656. https://doi.org/10.1590/s010-81752007000300016
- Tobler MW, Carrilho-Percastegui SE, Leitepitman R, Mares R, Powell G (2008) Na evaluation of camera traps for inventorying large- and medium-sized terrestrial rainforest mammals. Animal Conservation 11: 169-178. https://doi.org/10.1111/j. 1469-1795.2008.00169.x
- Trolle M, Bissaro MC, Prado HC (2007) Mammal survey at a ranch of the Brazilian Cerrado. Biodiversity and Conservation 16 (4): 1205-1211. https://doi.org/10.1007/s10531-006-9106-x
- Voss RS, Emmons LH (1996) Mammalian diversity in Neotropical lowland rainforests: a preliminary assessment. Bulletin of the American Museum of Natural History 230: 1-115.
- Wilson DE, Reeder DM (2005) Mammal species of the world: a taxonomic and geographic reference. 3rd Edition. Johns Hopkins University Press, 2142 pp.
- Yanosky AA, Mercolli C (1989) Uso del bañado por mamiferos nocturnos con especial referencia a Cerdocyon thous (Linnaeus, 1766) y Procyon cancrivorus (Cuvier, 1798). Spheniscus 8: 21-30.
- Zahl S (1977) Jackknifing an index of diversity. Ecology (58)907-913. https://doi.org/10.2307/1936227

Supplementary materials

Suppl. material 1: Individualised records of mammals from Conceicao dos Ouros doi

Authors: Vilas Boas et al.

Data type: Supplementary table

Brief description: Individualised records of medium- and large-sized mammals from Conceicao

dos Ouros, registered by camera trap.

Download file (46.04 kb)

Suppl. material 2: Questionnaire applied to Fauna Survey doi

Authors: Vilas Boas et al. Data type: Questionnaire Download file (15.31 kb)

Suppl. material 3: Free and Informed Consent Term doi

Authors: Vilas Boas et al.

Data type: Consent Term

Download file (14.14 kb)